

Technical Data Data Sheet N1033, Rev. A **Green Products**

ST1545C/STB1545C/STF1545C/STD1545C SCHOTTKY RECTIFIER

Applications:

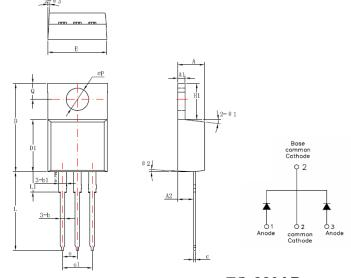
- Switching power supply
- Converters
- Free-Wheeling diodes
- Reverse battery protection

Features:

- 150 °C T_J operation
- Center tap configuration
- Ultralow forward voltage drop
- High purity, high temperature epoxy encapsulation for enhanced mechanical strength and moisture resistance
- High frequency operation
- Guard ring for enhanced ruggedness and long term reliability
- This is a Pb Free Device
- All SMC parts are traceable to the wafer lot
- Additional testing can be offered upon request

	Case styles						
ST1545C	STB1545C	STF1545C	STD1545C				
TO-220AB	D ² PAK	ITO-220AB	DPAK				

Mechanical Dimensions: In Inches / mm



	Dimensions in				
Symbol	1	millimeters	8		
	Min	Typical	Max		
Α	4.42	4.57	4.72		
A1	1.17	1.27	1.37		
A2	2.59	2.69	2.89		
b	0.71	0.81	0.96		
b1		1.27			
С	0.36	0.38	0.61		
D	14.94	15.24	15.54		
D1	8.85	9.00	9.15		
E	10.01	10.16	10.31		
e		2.54			
e1		5.06			
H1	6.04	6.24	6.44		
L	12.7	13.56	13.78		
L1		3.5			
ФР	3.74	3.84	4.04		
Q	2.54	2.74	2.94		
Θ1		7°			
Θ2		3°			
Θ3		4°			
-	•	•	•		

Dimoneione in

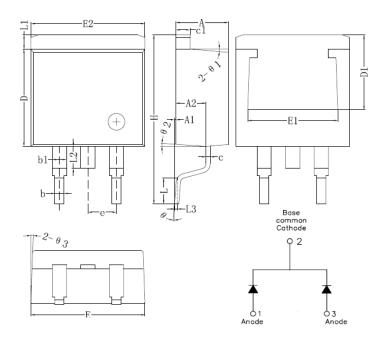
TO-220AB

- Weigi Street, Airport Development Zone, Jiangning District, Nanjing, China 211113 🗏 (86) 25-87123907 •
- FAX (86) 25-87123900 World Wide Web Site http://www.sangdest.com.cn E-Mail Address sales@ sangdest.com.cn •





Technical Data Data Sheet N1033, Rev. A Green Products

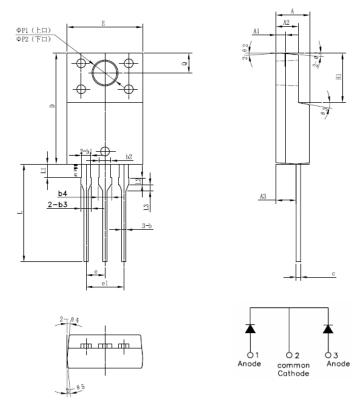


	Dimensions in				
Symbol	millimeters				
	Min.	Typical	Max.		
Α	4.55	4.70	4.85		
A1	0	0.10	0.25		
A2	2.59	2.69	2.89		
b	0.71	0.81	0.96		
b1		1.27			
С	0.36	0.38	0.61		
c1	1.17	1.27	1.37		
D	8.55	8.70	8.85		
D1	6.40				
E	10.01	10.16	10.31		
E1	7.6				
E2	9.98	10.08	10.18		
е		2.54			
Н	14.6	15.1	15.6		
L	2.00	2.30	2.70		
L1	1.17	1.27	1.40		
L2			2.20		
L3		0.25BSC			
е	0	-	8°		
e1		5°			
e2		4°			
е3		Δ°			

D^2PAK

[•] Weiqi Street, Airport Development Zone, Jiangning District, Nanjing, China 211113 ☐ (86) 25-87123907 • FAX (86) 25-87123900 • World Wide Web Site - http://www.sangdest.com.cn • E-Mail Address - sales@ sangdest.com.cn •

Technical Data Data Sheet N1033, Rev. A Green Products

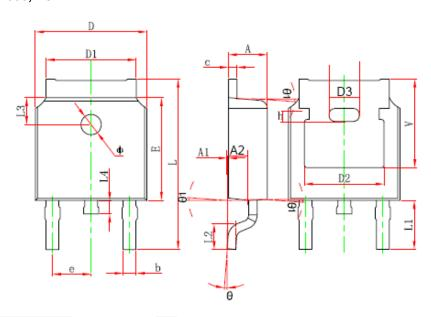


SYMBOL	MIN.	TYP.	MAX.
Α	4.30	4.50	4.70
A1	1.10	1.30	1.50
A2	2.80	3.00	3.20
A3	2.50	2.70	2.90
b	0.50	2.70 0.60	2.90 0.75
b1	1.10	1.20	1.35
b2	1.50	1.60	1.75
b3	1.20	1.30	1.45
b4	1.60	1.70	1.85
С	0.55	0.60	0.75
D	14.80	15.00	15.20
E	9.96	10.16	10.36
е		2.55	
e1		5.10	
H1	6.50	6.70	6.90
L	12.70	13.20	13.70
L1	1.60	1.80	2.00
L2	0.80	1.00	1.20
L3	0.60	0.80	1.00
ΦP1 (上口)	3.30	3.50	3.70
ΦP2(下口)	2.99	3.19	3.39
Q	2.50	2.70	2.90
Θ1		5°	
Θ2		4°	
Θ3		10°	
Θ4		5°	
Θ5		5°	

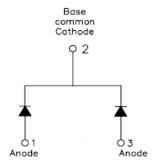
ITO-220AB

[•] Weiqi Street, Airport Development Zone, Jiangning District, Nanjing, China 211113 ☐ (86) 25-87123907 • FAX (86) 25-87123900 • World Wide Web Site - http://www.sangdest.com.cn • E-Mail Address - sales@ sangdest.com.cn •

Technical Data Data Sheet N1033, Rev. A Green Products



Symbol	Dimensions In Millimeters		Dimensions In Inches	
Syllibol	Min.	Max.	Min.	Max.
A	2.200	2.380	0.087	0.094
A1	0.000	0.100	0.000	0.004
b	0.710	0.810	0.028	0.032
С	0.460	0.560	0.018	0.022
D	6.500	6.700	0.256	0.264
D1	5.130	5.460	0.202	0.215
D2	4.830	REF.	0.190	REF.
E	6.000	6.200	0.236	0.244
е	2.186	2.386	0.086	0.094
L	9.800	10.400	0.386	0.409
L1	2.900 REF.		0.114 REF.	
L2	1.400	1.700	0.055	0.067
L3	1.600	REF.	0.063 REF.	
L4	0.600	1.000	0.024	0.039
Φ	1.100	1.300	0.043	0.051
θ	0°	8°	0°	8°
A2	0.910	1.110	0.036	0.044
V	5.350 REF.		0.211	REF.
D3	1.778REF.		0.070	REF.
h	0.762REF.		0.030REF.	
θ1	7°	·	7	•



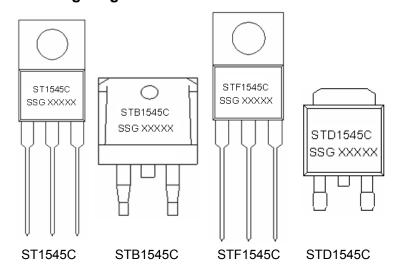
DPAK

[•] Weiqi Street, Airport Development Zone, Jiangning District, Nanjing, China 211113 ☐ (86) 25-87123907 • FAX (86) 25-87123900 • World Wide Web Site - http://www.sangdest.com.cn • E-Mail Address - sales@ sangdest.com.cn •



Technical Data Data Sheet N1033, Rev. A **Green Products**

Marking Diagram:



Where XXXXX is YYWWL

ST = Device Type B/F/D = Package type 15 = Forward Current (15A) 45 = Reverse Voltage (45V) C = Configuration

SSG = SSG YY = Year

WW = Week L = Lot Number

Cautions: Molding resin

Epoxy resin UL:94V-0

Ordering Information:

Device	Package	Shipping
ST1545C	TO-220AB(Pb-Free)	50pcs / tube
STB1545C	D² PAK(Pb-Free)	800pcs / reel
STF1545C	ITO-220AB(Pb-Free)	50pcs / tube
STD1545C	DPAK(Pb-Free)	2500pcs / reel

For information on tape and reel specifications, including part orientation and tape sizes, please refer to our Tape and Reel Packaging Specification.

Maximum Ratings:

Characteristics	Symbol	Condition	Max.	Units
Peak Inverse Voltage	V_{RWM}	-	45	V
Average Forward Current	I _{F(AV)}	50% duty cycle @T _C = 80°C, rectangular wave form	15	Α
Peak One Cycle Non-Repetitive Surge Current (per leg)	I _{FSM}	8.3 ms, half Sine pulse	120	A

[•] Weiqi Street, Airport Development Zone, Jiangning District, Nanjing, China 211113 📱 (86) 25-87123907 •

[•] FAX (86) 25-87123900 • World Wide Web Site - http://www.sangdest.com.cn • E-Mail Address - sales@ sangdest.com.cn •



Technical Data Data Sheet N1033, Rev. A Green Products

Electrical Characteristics:

Characteristics	Symbol	Condition	Max.	Units
Forward Voltage Drop	V_{F1}	@ 7.5A, Pulse, T _J = 25 °C	0.63	V
(per leg) *	V_{F2}	@ 7.5A, Pulse, T _J = 125 °C	0.57	V
Reverse Current (per leg)	I _{R1}	$@V_R = rated V_R$ $T_J = 25 °C$	0.5	mA
Reverse Current (per leg) *	I _{R2}	$@V_R = \text{rated } V_R$ $T_J = 125 ^{\circ}\text{C}$	15	mA

^{*} Pulse Width < 300µs, Duty Cycle <2%

Thermal-Mechanical Specifications:

Characteristics	Symbol	Condition	Specification	Units
Junction Temperature	T_J	-	-55 to +150	°C
Storage Temperature	T _{stg}	-	-55 to +150	°C
Thermal Resistance Junction to Case(per leg)*	$R_{ heta JC}$	DC operation	3.5	°C/W
Approximate Weight	wt	-	2/1.85/2/0.39	g
Case Style	TO-220AB/D ² PAK/ITO-220AB/DPAK			

[•] FAX (86) 25-87123900 • World Wide Web Site - http://www.sangdest.com.cn • E-Mail Address - sales@ sangdest.com.cn •



Technical Data Data Sheet N1033, Rev. A **Green Products**

DISCLAIMER:

- 1- The information given herein, including the specifications and dimensions, is subject to change without prior notice to improve product characteristics. Before ordering, purchasers are advised to contact the SMC Sangdest Microelectronics (Nanjing) Co., Ltd sales department for the latest version of the datasheet(s).
- 2- In cases where extremely high reliability is required (such as use in nuclear power control, aerospace and aviation, traffic equipment, medical equipment, and safety equipment), safety should be ensured by using semiconductor devices that feature assured safety or by means of users' fail-safe precautions or other arrangement.
- 3- In no event shall SMC Sangdest Microelectronics (Nanjing) Co., Ltd be liable for any damages that may result from an accident or any other cause during operation of the user's units according to the datasheet(s). SMC Sangdest Microelectronics (Nanjing) Co., Ltd assumes no responsibility for any intellectual property claims or any other problems that may result from applications of information, products or circuits described in the datasheets.
- 4- In no event shall SMC Sangdest Microelectronics (Nanjing) Co., Ltd be liable for any failure in a semiconductor device or any secondary damage resulting from use at a value exceeding the absolute maximum rating.
- 5- No license is granted by the datasheet(s) under any patents or other rights of any third party or SMC Sangdest Microelectronics (Nanjing) Co., Ltd.
- 6- The datasheet(s) may not be reproduced or duplicated, in any form, in whole or part, without the expressed written permission of SMC Sangdest Microelectronics (Nanjing) Co., Ltd.
- 7- The products (technologies) described in the datasheet(s) are not to be provided to any party whose purpose in their application will hinder maintenance of international peace and safety nor are they to be applied to that purpose by their direct purchasers or any third party. When exporting these products (technologies), the necessary procedures are to be taken in accordance with related laws and regulations..